MOC CORAL SEA 25m LANDING CRAFT





GA: AMT 2571-001-1-C

Products listed and types are indicative of quality, alternatives may be considered to suit the buyer's application or availability.

GENERAL

Application

- Vessel Type Designer Builder Crewing Classification Construction DIMENSIONS
- Length Overall Beam Draft Clear Deck Area Deck Load Deadweight

PERFORMANCE **Economic Speed**

Speed Maximum Range

MACHINERY

Main Engines Propulsion Generators Exhaust

TANK CAPACITIES

Fuel Oil Potable Water

Cargo Fuel Fuel Transfer

AUXILIARY EQUIPMENT

Sewage Treatment **Oily Water Separator** Fire Hydrants **Bilge System**

Offshore and interisland cargo and passenger craft, survey and seismic services, medical evacuations etc. Shallow draft landing craft Australian Marine Technology Pty Ltd MOC Shipyards Pvt Ltd 5 plus crew with 12 PAX BV cargo passenger coastal Steel hull / aluminium superstructure

25.0 meters 7.0 meters 2.20 meters loaded, 1.10 lightship 97 meters square 80 tonnes 105 tonnes

8 knots @ 75% MCR 10 knots @ 100% MCR 500 NM with 10% reserve

2 x Yanmar @ 278 kW each FPP aligned with keels c/w twin rudders 1 x 25 kW 415V 50 hz (other options) Wet

4.000 litres 4,000 litres Up to 32,000 litres independent tanks * Via manifold delivery > 200 meters

1,000 litres, (optional STP) 15ppm (optional) 3 station Mechanical with electric backup

ACCOMMODATION

DECK EQUIPMENT

Fendering **Deck Protection** Cargo Lashing Deck Crane Mooring Plating Access Anchor Loading Ramp NAVIGATION Searchlight Radar System Echo Sounder Nav Plotter

GPS DGPS Auto Pilot SSB / HF Radio VHF Radio Handheld Radio Compass Intercom Fog Horn Deck Lights EPIRB SART **LIFE SAVING**

Personal Flotation

20 x SOLAS

© No part of this material may be reproduced in any form, by print, photo, or any other means without written permission from Australian Marine Technology Pty Ltd (Australia) and or MOC Shipyards Pvt Ltd. Rev 4 – 14 April 2024

Airconditioned and heated habitable spaces. cabins 1 x 4 person and 1 x 1 person. Galley, mess, large store, kiosk, WC's and showers.

Half round strake c/w aircraft tyres Hardwood timber (optional) **Recessed SWL 2 tonne** Knuckle boom 1 tonne @ 15 meters (optional) 8 x double bit bollards Hull 6mm, bottom 8mm and cargo deck 10mm Gangway and gunwale door 1 x 150 kg with 1 x 110 chain, 1 x winch 3.50 meter clear width, electric winches

Barometer / Clock Navigation Lights Life Rafts

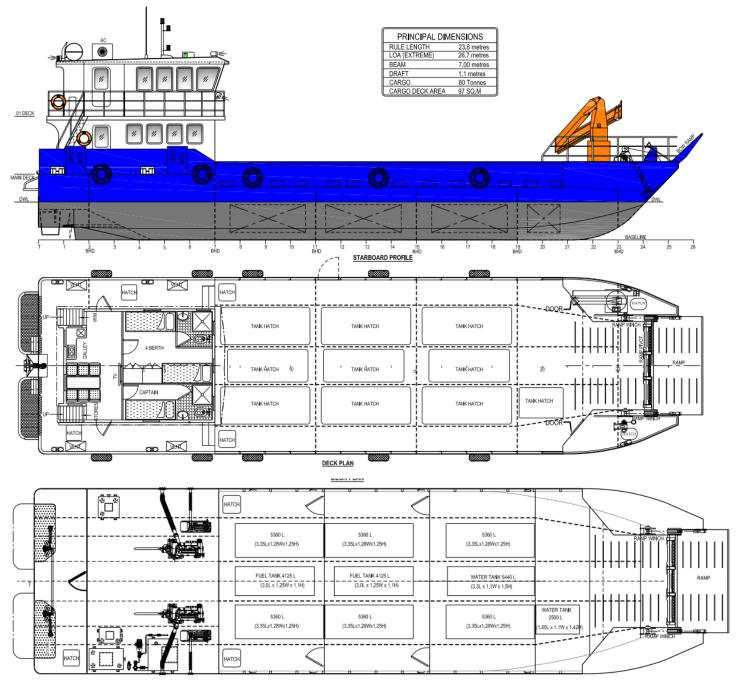
Simrad NSS16 MDF Halo 20 48 NM Simrad BSM 3 c/w 1 kW TXPR Simrad NSS16 Simrad GS25 Simrad MX610 Simrad AP70 Icom M85E Icom M510E 1 x Icom M85E Simrad Fluxgate FC40 2 x Icom M510E c/w wireless remote As directed by Flag State SOLAS approved SOLAS approved 6 x recessed Simrad 406 Simrad SA70

1 x Francis L300 remote control

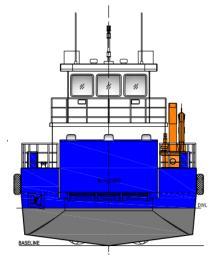
1 x 20 person SOLAS

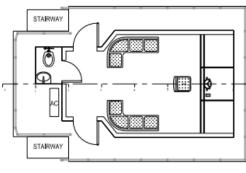
MOC CORAL SEA 25m LANDING CRAFT





BOTTOM PLAN





01 DECK PLAN

© No part of this material may be reproduced in any form, by print, photo, or any other means without written permission from Australian Marine Technology Pty Ltd (Australia) and or MOC Shipyards Pvt Ltd. Rev 4 – 14 April 2024